

to the Unemployment Benefits Services Tutorial



Electronic Correspondence for Claimants

What Electronic Correspondence Does

Electronic Correspondence (EC) allows you to access unemployment benefits correspondence electronically on a secure, online mailbox, such as:

- time-sensitive determinations
- unemployment benefits claim information
- instructional materials

How Electronic Correspondence Works

You can receive EC documents electronically, delivered to a secure inbox on your Unemployment Benefits Services (UBS) account at ui.texasworkforce.org

OR

TWC can mail your documents by the U.S. postal service.

If you select Electronic Correspondence:

 you can view your unemployment benefits correspondence directly from the online inbox. After you opt in:

- we send an email to notify you when we send new correspondence to your inbox.
- you can view, print, and save your claim correspondence.

To sign up, you must provide a valid email address, and agree to TWC's EC Terms and Conditions.

How Electronic Correspondence Works ...

Electronic Correspondence allows you to receive most, but not all, of your unemployment notices and forms electronically in a secure, online mailbox.

Documents Included

- benefits information packet
- work search notification
- payment request filing instructions
- most benefits forms and notices
- statements and determinations

Documents Not Included

- appeals correspondence, including hearing notices or appeals decisions
- Workforce Solutions correspondence
- information about applying for benefits under special programs, such as Trade Adjustment Assistance

Note: You are responsible for regularly checking your online inbox, regardless of whether you receive an email notifying you of new mail.



Getting Started

+S WORK OF	TWCH	Iome TWC Contact Information
COMMISSION	Unemployment Benefit Services	
Quick Link >> Logon Sign Up for User I Forgot Password? Forgot User ID?	New to Unemployment Benefit Services? If you already have a User ID for another TWC Internet	 ♀ ¿Habla españo!? Ver esta página <u>en españo</u>! ♀ Technical Requirements Recommended browsers are <u>Internet</u> <u>Explorer</u>, <u>Firefox</u>, <u>Chrome</u> or <u>Safan</u>. Click on the respective link to download the latest free version upgrade. ♀ Public Computer If you are using a computer in a public place, logoff and close the browser when you are finished entering information. This is for your protection and will prevent someone else from viewing your information. <u>Accessibility</u> <u>Equal Opportunity is the Law</u>

First, log on to UBS, or set up a User

ID and password.

Ways to Sign Up

TH TORKED	Jane Jones Logoff
COMMISSION	Unemployment Benefit Services
Go Paperles	s!
	ess to your unemployment benefits correspondence 24/7, sign up for Unemployment Benefits Electronic Correspondence Service. Select Sign- out this convenient and time-saving service.
Sign-up R	emind Me Later Not Interested
If you have	a current claim, a "Go Paperless" message displays.
• Select Si	gn-up if you want to sign up now.
-	emind Me Later if you want the system to display the "Go Paperless!" page

- the next time you log on. You will continue to receive correspondence in paper format.
- Select **Not Interested** if you are not interested in electronic correspondence. You will continue to receive correspondence in paper format. If you change your mind, you can still sign up by selecting the "Sign-up" option from the Quick Links.

Ways to Sign Up ...

If you don't sign up from the "Go Paperless" message, you can still sign up from the **My Home** screen by selecting **Electronic Correspondence Sign-up** from the Quick Links menu.

SWORK FOR	Jane Jones <u>Logoff</u>				
Unemployment Benefit Services					
Quick Links	My Home				
Apply For Benefits					
Electronic Correspondence Sign-up	Beware of e-mail scams asking for your Social Security number (SSN), debit card number, or PIN. TWC never asks for your PIN or debit card number, and requests your SSN number only after you make an inquiry.				
Claim and Payment Status					
Payment Request					
Work Search Log	If you have moved to another state or Canada you need to register for work search assistance in your place of residence at a public workforce office or online. You must register within seven (7) days of moving and continue to meet your required weekly				
WorkInTex as.com	work search activities. TWC will verify that you registered with your state of residence. If you do not register for work search, your benefits may be delayed or denied.				
IRS 1099-G Information	See the list of state 🗗 Public Workforce Offices for help finding out how to register in your state. PDF files require				
Payment Option					
Appeal List	JANE JONES, welcome to Unemployment Benefits Services.				
Change My Profile					
Contact Information	Here are your messages:				
Password	 You are required to do at least 4 work search activities each week. Check G <u>Unemployment Benefits Work Search Guidelines</u> for examples of activities. 				
Security Information					
Personal Information	If you need further assistance, call a 🗗 <u>TWC Tele-Center</u> .				

Sign-Up for EC

To sign up, you must:

- Read, acknowledge, and agree to the Electronic Correspondence Service Terms and Agreement
- Provide a valid email address
- Confirm your email address
- Select Submit

You are not finished until you confirm your email!

Electronic Correspondence **Quick Links** Apply For Benefits How It Works Electronic Correspondence Sign-up Electronic Correspondence allows you to receive most, but not all, of your unemployment benefits notices and forms Claim and Payment Status electronically, such as your claimant information packet, work search notification, payment request filing instructions and your benefits statements and determinations. Payment Request Documents Not Included: Work Search Log WorkInTexas.com · Appeals correspondence, such as hearing notices or appeals decisions. IRS 1099-G Information · Workforce Solutions office correspondence, such as notices to attend Reemployment Services at your local Payment Option Workforce Solutions office or notices regarding job openings and referrals. Appeal List Information about applying for benefits under special programs, such as ST Trade Adjustment Assistance Change My Profile After you sign up: Contact Information TWC creates a secure, personal correspondence inbox on Unemployment Benefits Services (ui.texasworkforce.org). Password · New unemployment benefits correspondence is delivered and stored in your inbox. When we send new electronic Security Information correspondence to your inbox, we send an e-mail to let you know. E-mails are sent once daily regardless of the number Personal Information of new correspondence. · You can view, print, and save correspondence about your claim. · You must respond to TWC's request for contact. · To sign up for electronic correspondence, you must provide a valid e-mail address and agree to TWC's Unemployment Benefits Electronic Correspondence Terms and Conditions I acknowledge that I have read and agree to the Electronic Correspondence Service Terms and Agreement. We have the following e-mail address on our records: E-mail address: jane.jones@def.com If there is no e-mail address displayed above or the e-mail address displayed is no longer valid, enter a valid e-mail address below Enter e-mail address: Confirm e-mail address: TWC will send an e-mail to verify your e-mail address. You must select the link in the e-mail and log in to UBS again to verify your address. If you do not verify your e-mail address, TWC will send correspondence by U.S. Postal Service. Submit Cancel

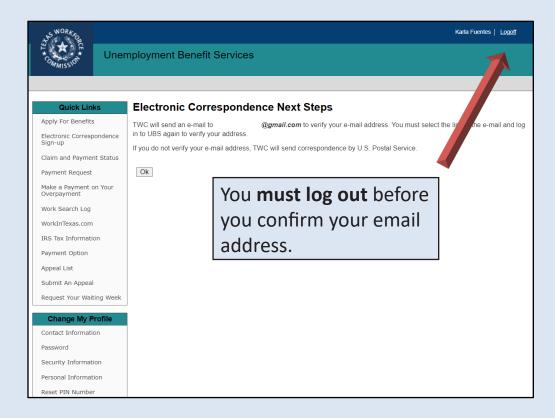
Jane Jones | Logott

Unemployment Benefit Services

Electronic Correspondence Next Steps

Once you select submit:

- UBS displays the Electronic Correspondence Next Steps page.
- Select the Logout link to exit UBS.
 You must log out of UBS for your submission to take effect.
- Check your email for a message from UBS. Select the link in the message to confirm your email address.
- The link will launch a new UBS login screen. Log back into UBS.
- After logging in, UBS will display the Electronic Correspondence confirmation screen.
- You will receive an email confirming that you have registered for electronic correspondence from TWC.



After you have confirmed your email address, your documents will be available in your electronic correspondence inbox immediately.



TWC will send an email to verify your address.

- You MUST select the link in the email and log in to UBS again to verify your address.
- If you do not verify your email address, TWC will continue to send correspondence by the U.S. Postal Service.

mail.com	Home E-mail Contacts Organizer File Storage F	Premium Log out	
Compose E-mail	Delete Spam Reply v Forward Move v	← →	
Search Q Unread E-mails 26	TWC Electronic Correspondence Registration Image: Correspondence Registration From: do-not-reply@twc.state.tx.us (*)	☐ Close Fullscreen ☆ 10/27/15 at 2:08 PM 1	
Favorites Inbox 26 Trash	Dear JANE JONES, You signed up to receive Unemployment Benefits correspondence through TWC's Electronic Correspondence service. To verify your e-mail address, you must select the following link and login to Unemployment Benefits Service again. If you do not verify your e-mail address, TWC will send correspondence by U.S. Postal Service. Select to Complete Electronic Correspondence Registration		
Spam Sent			
Drafts	Remember to add TWC to your contact lists to ensure proper delivery of	f mail from TWC.	
 New folder Add e-mail account 	You are solely responsible for reading and responding to any and all elect OPT OUT: To no longer receive electronic correspondence, go to Unemp If received in error, please disregard this e-mail.		
	This e-mail was sent from a notification-only e-mail address that cannot address are automatically deleted. This message is intended only for the		

Technical Support

🗭 📀 💿 Submit a request – Texas Workfo x +	v – D
→ C wc.zendesk.com/hc/en-us/requests/new?ticket_form_id=9947275591323	ie 🛧 🛊 🛙 🏝
Texas Workforce Commission Help Desk	Select Language 🔹 Get More Help
Texas Workforce Commission Help Desk > Submit a request	Q Search for articles
Didn't find what you were looking for? Submit a request for more help.	
Your email address edward.test@example.com	
Name Edward Test Enter your First and Last Name	
Phone Number 555-1212	
I am a Worker or Jobseeker *	
I need help with Unemployment Assistance	
Subject Electronic Correspondence Signup	CHAT WITH US
Suggested articles	Click here to speak with our Virtual Assistant

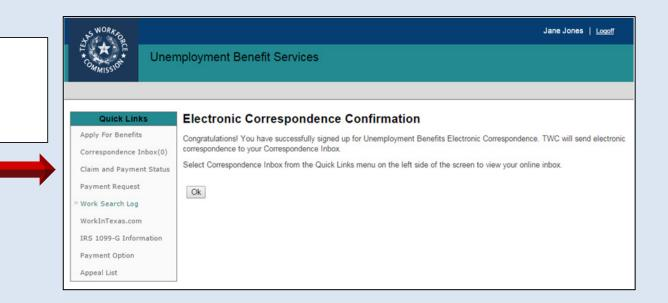
If you have a problem signing up for Electronic Correspondence:

- Fill out a <u>TWC Help Desk ticket</u> or
- Call 800-939-6631 to report your issue

Electronic Correspondence Inbox

Once you have successfully signed up AND confirmed your email address, TWC will send electronic correspondence to your Correspondence Inbox.

Select the **Correspondence Inbox** from the Quick Links menu to view the inbox.



The inbox shows the document name, date mailed, date opened, and provides an option to view the document as a Portable Document Format (.pdf) or accessible document.



Correspondence Inbox Appeal Link

This link appears when TWC delivers any document with a decision that can be appealed to your online mailbox, such as a Determination on Payment of Unemployment Benefits, or a Statement of Wages and Potential Benefit Amounts, and allows you to more easily submit an appeal.

Selecting the Appeal link takes you to the <u>Notice of Unemployment Benefits Appeal</u> submission page. You can complete and submit your appeal information online. Your appeal submission is not complete until you select "Submit" and wait for your appeal confirmation number.

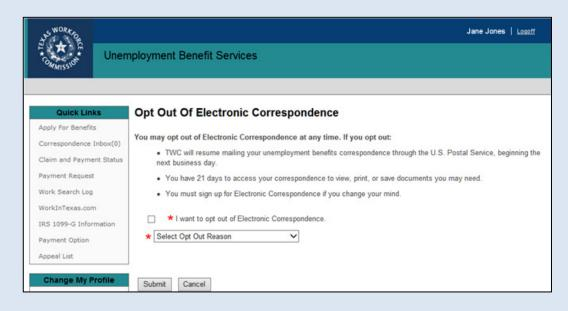
Unen	nployment	Benefit Services				
MISSIO						
Quick Links	Correspo	ondence Inbox				
y For Benefits	1-10 of 14					1 2 Next
respondence	Date Mailed	Document Name	Date Opened	Action	Action	Link
ox(14)	Mar 10, 2016	Federal Income Tax Voluntary Withholding Request		View PDF	View Accessible	
m and Payment Status	Mar 10, 2016	Federal Income Tax Voluntary Withholding Request		View PDF	View Accessible	
n and Payment Status	Mar 10, 2016	Instructions: Requesting Benefit Payments		View PDF	View Accessible	
ment Request	Mar 10, 2016	Instructions: Requesting Benefit Payments		View PDF	View Accessible	
k Search Log	Mar 10, 2016	Work Search Log		View PDF	View Accessible	
k bearen boy	Mar 10, 2016	Statement of Wages and Potential Benefit Amounts		View PDF	View Accessible	Appeal
kInTexas.com	Mar 10, 2016	Statement of Wages and Potential Benefit Amounts		View PDF	View Accessible	Appeal
1099-G Information	Mar 10, 2016	Unemployment Benefits Handbook		View PDF	View Accessible	
	Mar 10, 2016	Work Search Notification		View PDF	View Accessible	
ment Option	Mar 10, 2016	Work Search Notification		View PDF	View Accessible	
eal List						1 2 Next

Opt Out of Electronic Correspondence


You may opt out at any time. To opt out, log in to Unemployment Benefits Services and select "opt out" under Change My Profile.

If you opt out:

- TWC mails your new correspondence through the U.S. Postal Service beginning the next business day.
- You have 21 days to view, print, or save documents you may need.
- You receive an Opt Out Confirmation screen and select **OK**.







Still Need Help?

Call the TWC Tele-Center at 800-939-6631 to speak with one of our customer service representatives.